Open Space and Regional Parks Commission

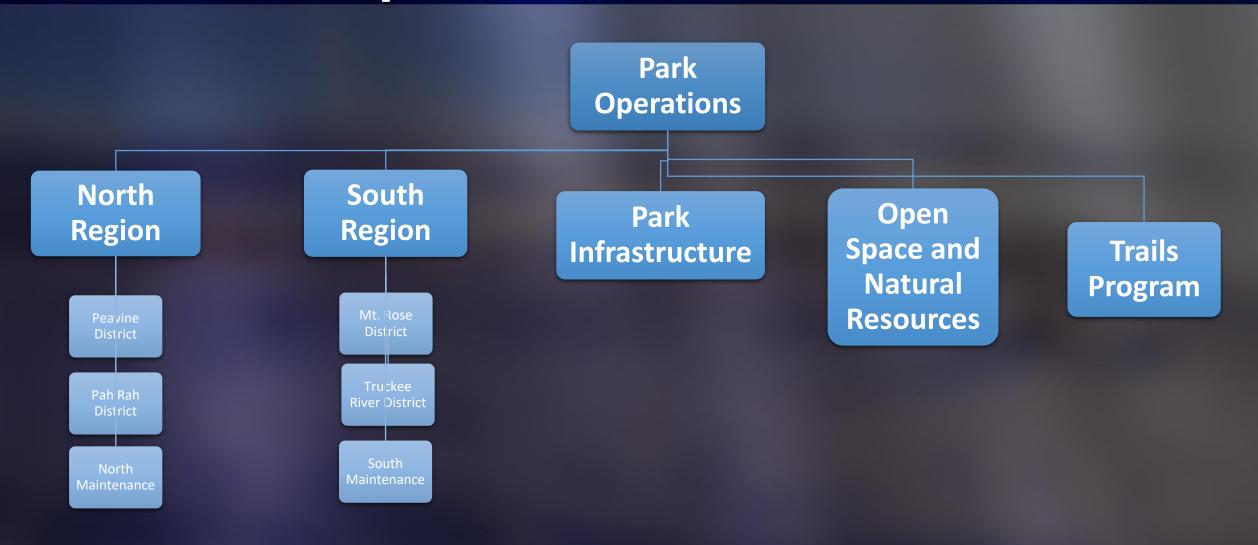
May 24, 2023



Budget Structure



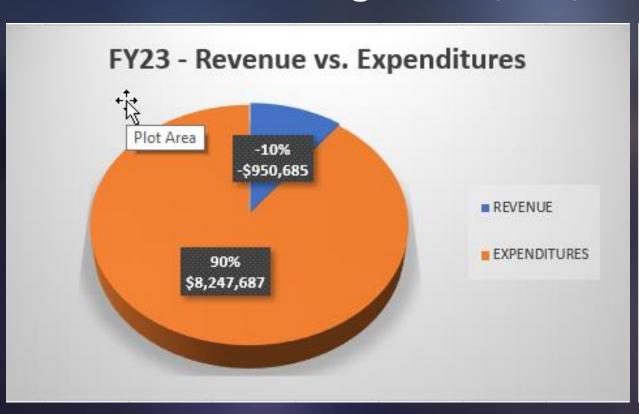


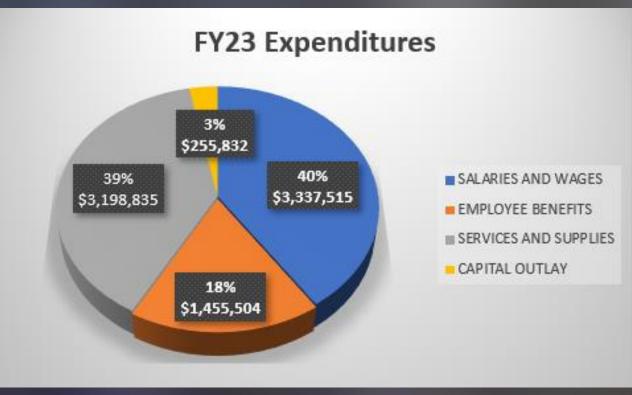





Overall Park Operations Budget (402 General Fund)

Overall budget is \$7,297,002

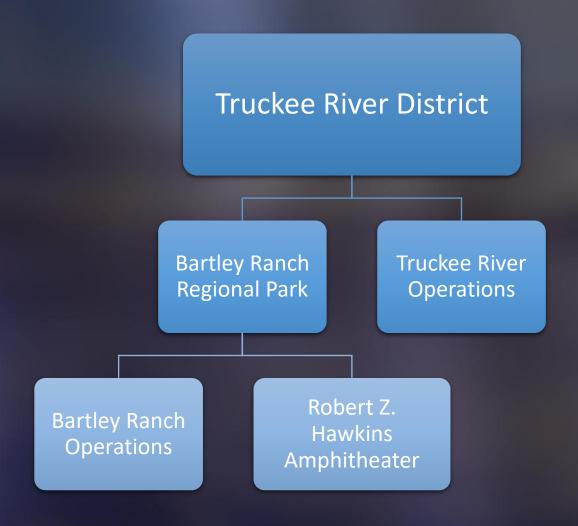






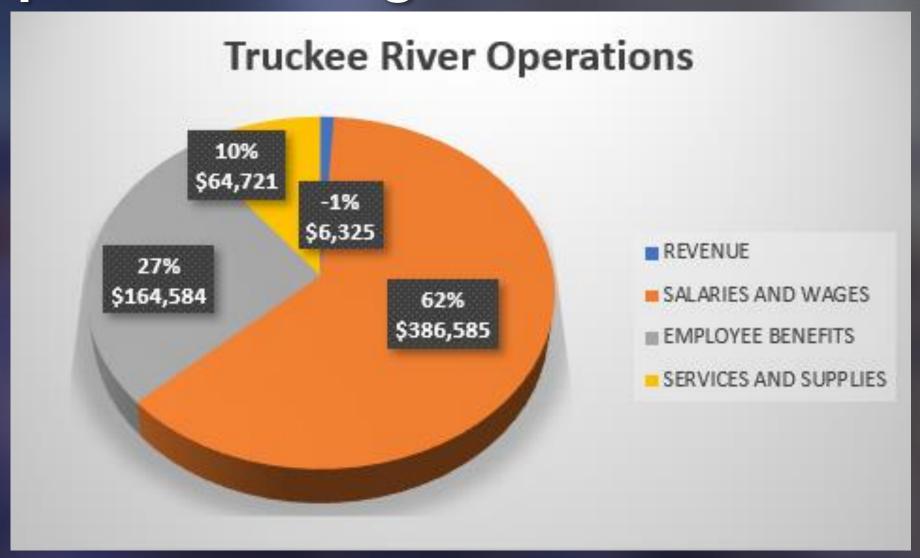






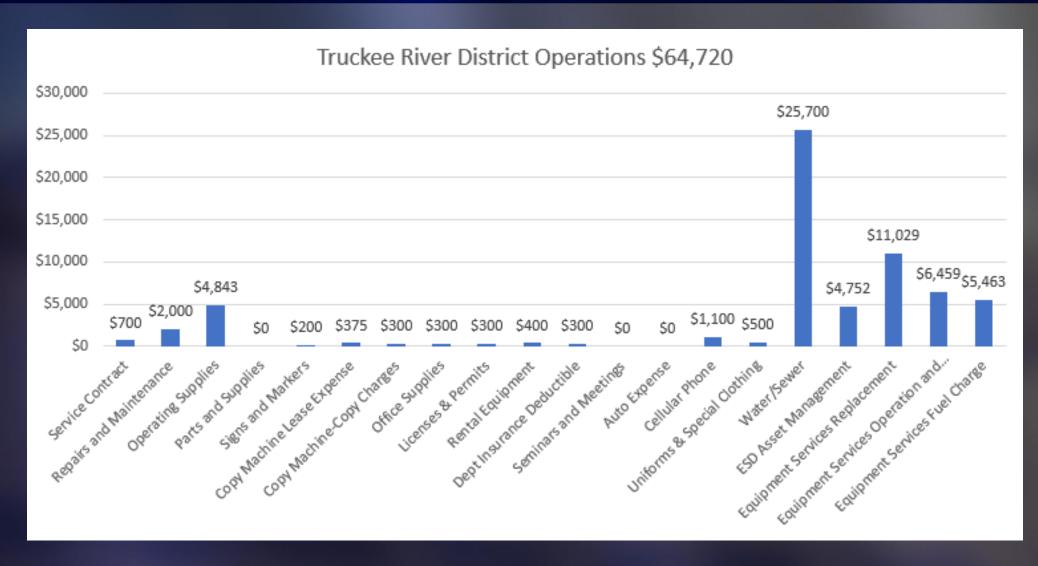


Park Operations – Truckee River Operations Budget

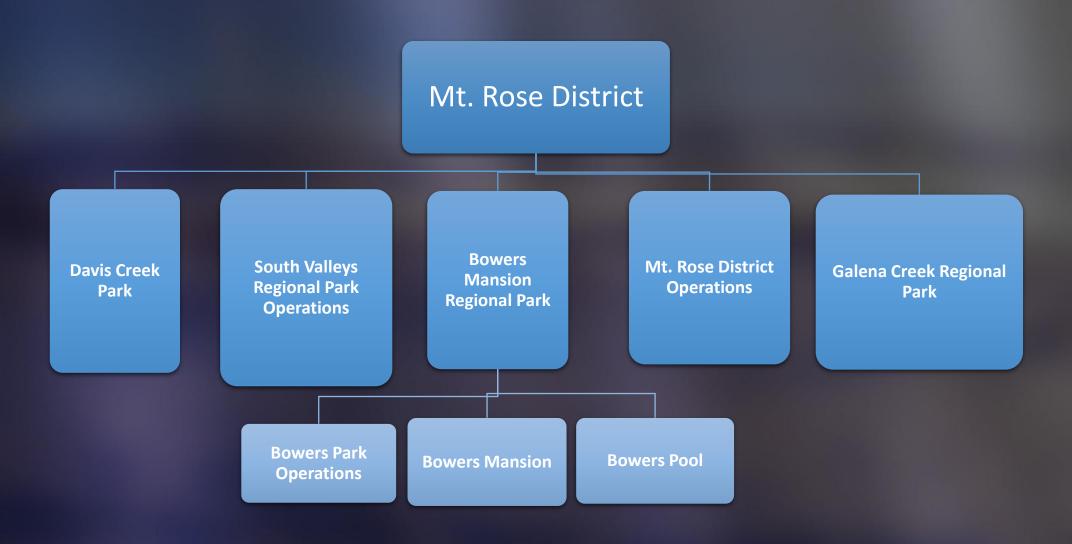




Park Operations – Truckee River Operations Budget

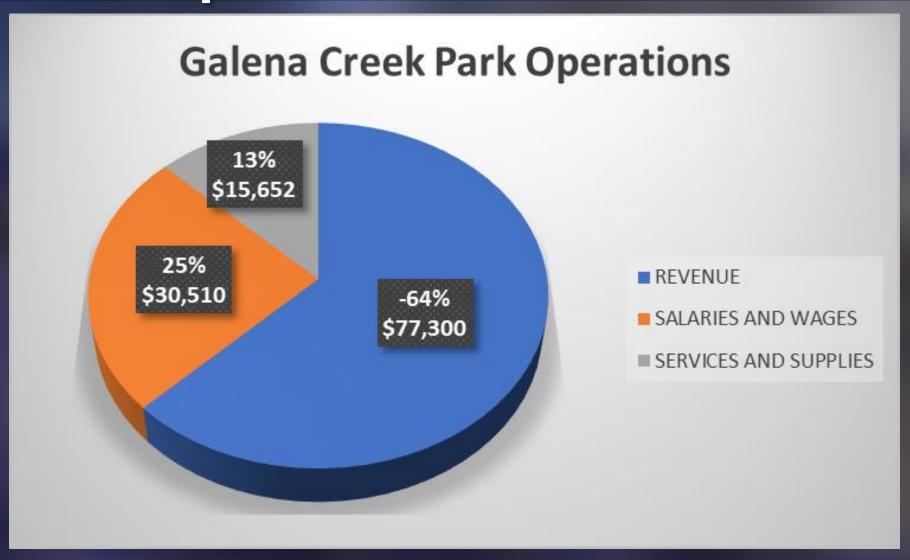






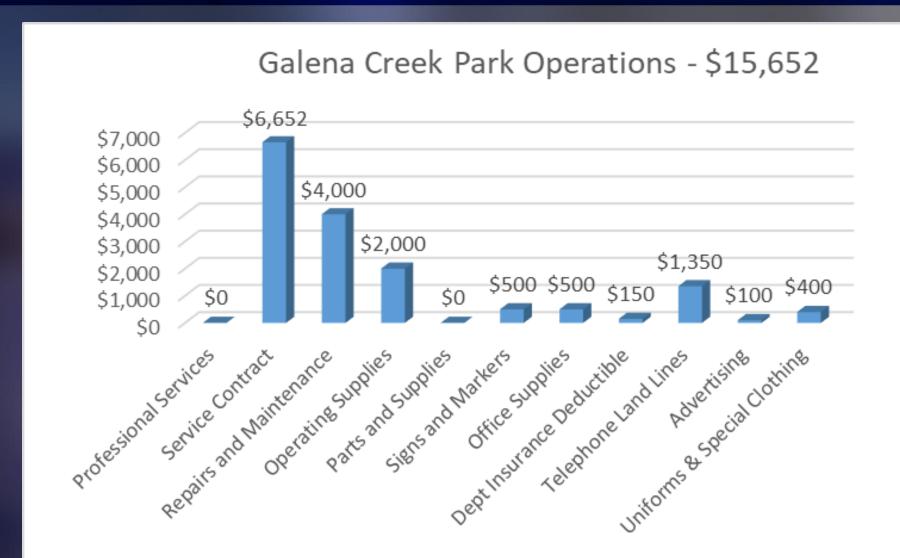


Park Operations – Galena Creek Park Operations

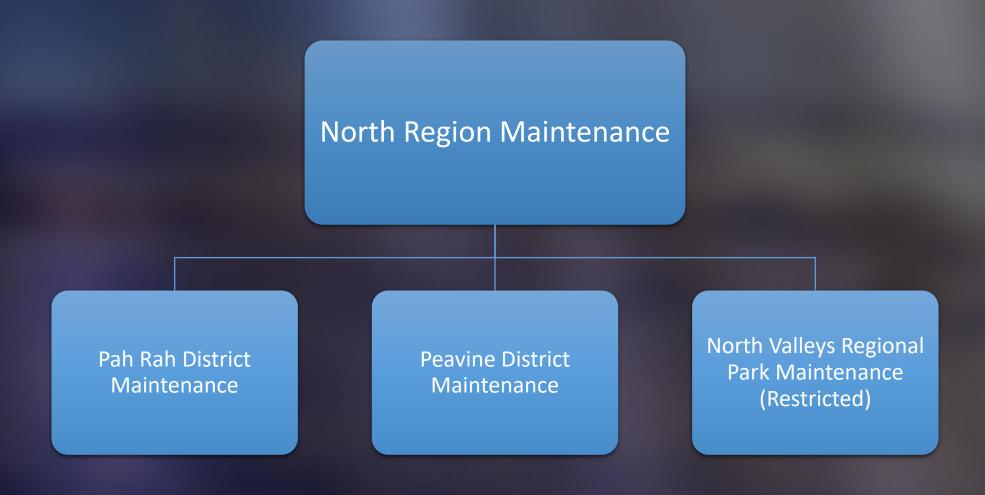




Park Operations – Galena Creek Park Operations

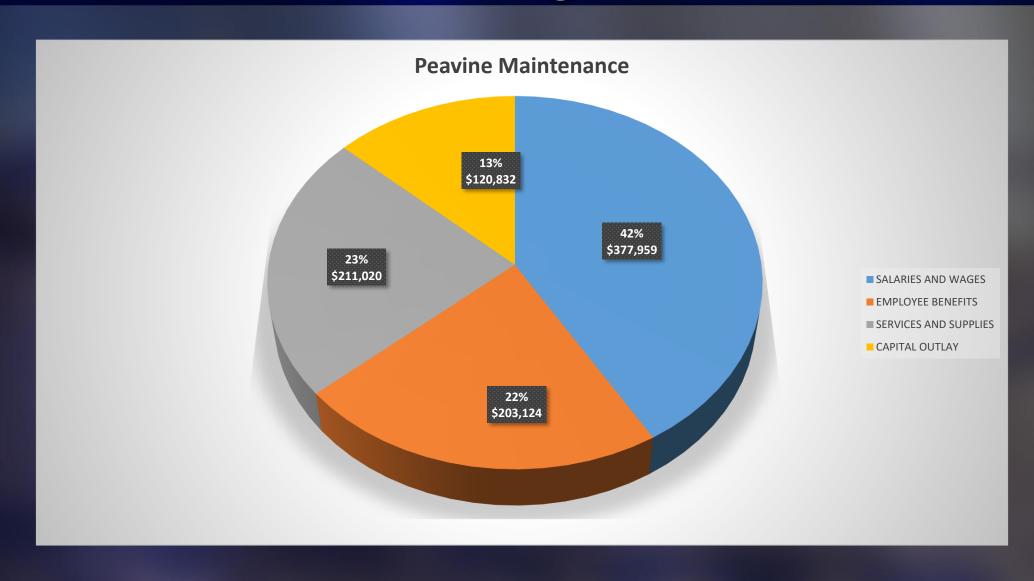








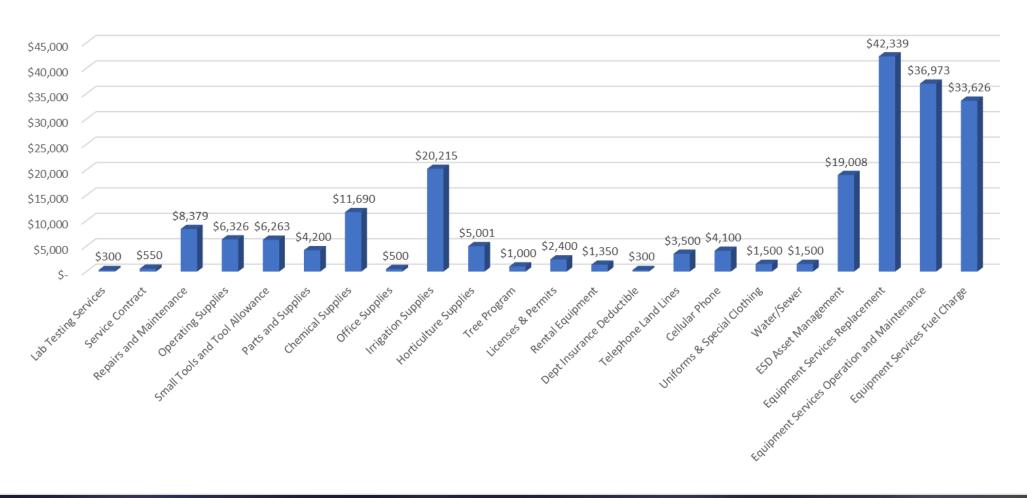
Park Operations – Peavine Maintenance Budget

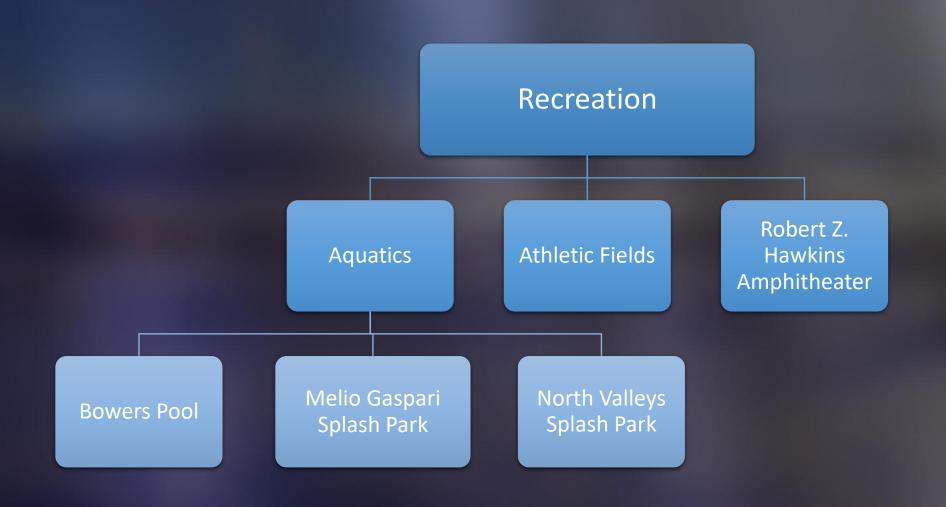




Park Operations – Peavine Maintenance Budget

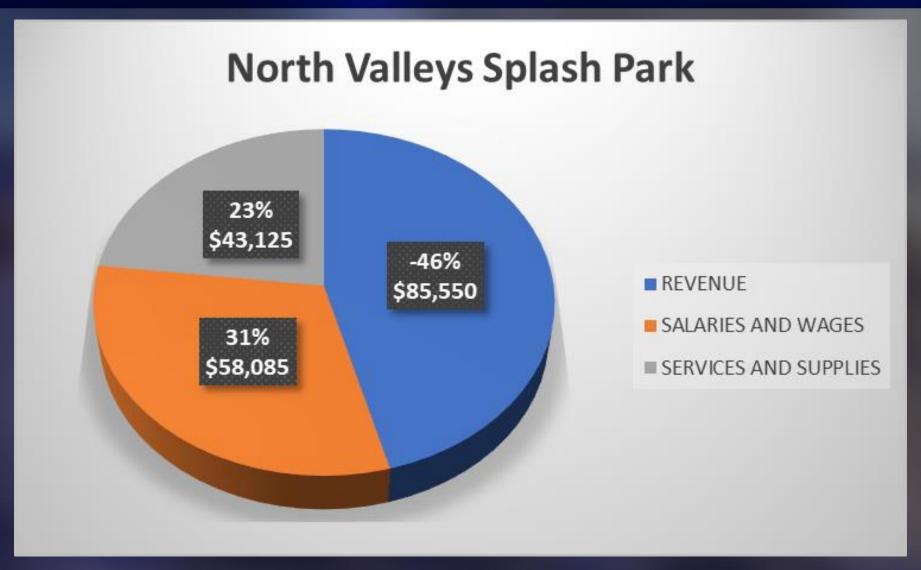








Recreation – North Valleys Splash Park



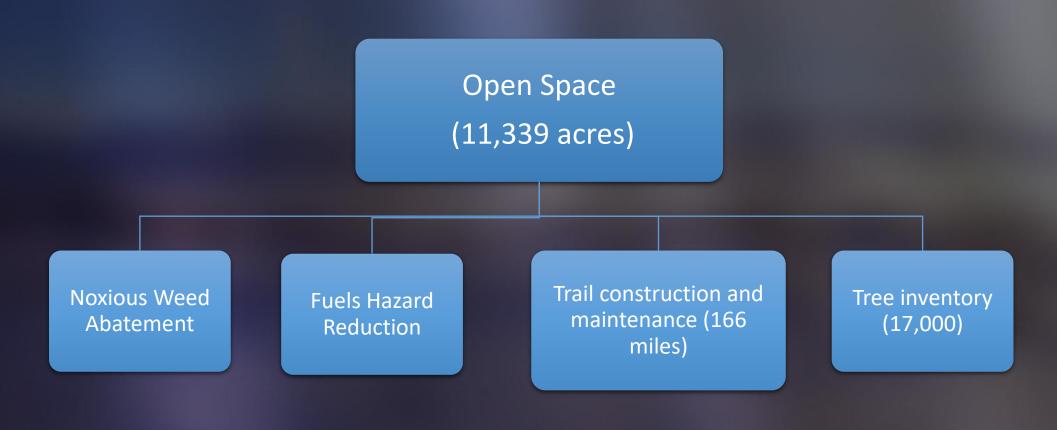


Recreation – North Valleys Splash Park



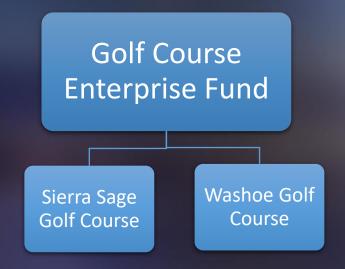


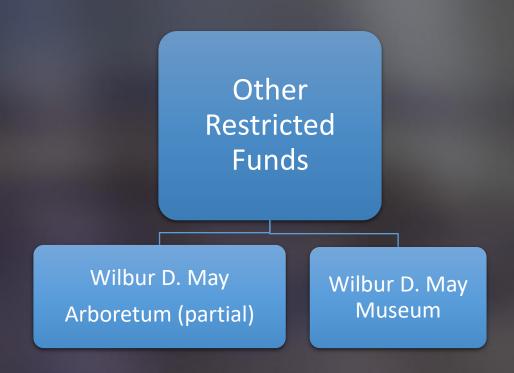
Open Space and Trails





Non General Fund Operations







- Approved:
 - Reclassification of 2 positions approved
 - Natural Resource Planner to Natural Resource Planning Coordinator
 - Work Crew Leader to Lead Maintenance Worker
 - GF increase support of 5% of Horticulturist position
 - New positions approved (budget neutral)
 - 2 .49 Museum Aide positions
 - Seasonal salary increase for lifeguard series positions approved (current budget to absorb increases)
- Not approved:
 - Park Ranger in North Region, Recreation Specialist, Open Space Field technician
 - Trails program services and supplies increases

Current Capital Projects (404 Capital Fund)

															Total A	
															or Estir	mated
		F	Y2019	F	FY2020		FY2021		FY2022		FY2023		tal Actuals	Unutilized Budget	Co	st
												\$	-			
WC-1 Lake Tahoe Bike Phase 4	WC-1	\$	500,000	\$	-	\$	-	\$	-	\$	-	\$	1,115,000	\$ 285,000	\$ 1,4	00,000
Ballardini Loop Trails	WC-1	\$	2,390	\$	15,171	\$	5,700	\$	23,845	\$	6,029	\$	92,322	\$ 228,210	\$ 3	20,532
Carcione-Canepa Master Plan Implementation	WC-1	\$	-	\$	-	\$	-	\$	-	\$	1,537	\$	1,537	\$ 295,024	\$ 2	96,560
Rancho Playground Improvements	WC-1	\$	-	\$	7,300	\$	-	\$	-	\$	-	\$	7,300	\$ 470,400	\$ 4	77,700
WC1 Riverbend Trails Phase 2	WC-1	\$	-	\$	-	\$	-	\$	3,126	\$	-	\$	3,126	\$ 126,464	\$ 1	29,590
Truckee Riverbend Trail LWCF	LWCF	\$	-	\$	-	\$	-	\$	-	\$	3,858	\$	3,858	\$ 208,366	\$ 2	12,223
Rancho San Rafael Playground LWCF	LWCF	\$	-	\$	-	\$	-	\$	-	\$	-	\$	-	\$ 455,250	\$ 4	55,250
Ellen's Park Playground Renovation	RCT	\$	-	\$	-	\$	-	\$	-	\$	197	\$	197	\$ 499,803	\$ 5	00,000
Galena Schoolhouse Reno جع	CCCHP	\$	-	\$	-	\$	-	\$	-	\$	-	\$	-	\$ 345,050	\$ 3	45,050
Rancho Wetlands/UNR	Other	\$	1,669	\$	54,869	\$	-	\$	-	\$	-	\$	81,283	\$ 243,717	\$ 3	25,000
NDF Parks & Open Space Weed Management	Other	\$	-	\$	-	\$	36,200	\$	11,599	\$	17,839	\$	65,639	\$ 34,361	\$ 1	00,000
Sierra Front Trail Planning	Other	\$	-	\$	-	\$	-	\$	-	\$	3,808	\$	3,808	\$ 70,493	\$	74,300
NDOW Regional Archery Facility	NDOW	\$	-	\$	-	\$	-	\$	-	\$	9,115	\$	9,115	\$ 398,054	\$ 4	07,169
Bowers Mansion Seismic Retrofit	Silbserste	\$	7,000	\$	269,236	\$	259,953	\$	-	\$	-	\$	536,188	\$ 60,000	\$ 5	96,188



Parks Public Water System	402	\$	\$ -	\$ -	\$ -	\$ 33,200	\$ 33,200	\$ 351,852	\$ 385,052
tal Projects (402 General F m/Ballfield Imp	402	\$	\$ -	\$ -	\$	\$ 37,635	\$ 37,635	\$ 677,365	\$ 715,000
weilo Gaspari vvaler Park Safety Improvements	402	\$	\$ -	\$ -	\$	\$ -	\$ -	\$ 495,000	\$ 495,000
Ranch House Settling Mitigation	402	\$	\$ -	\$ -	\$	\$ -	\$ -	\$ 144,100	\$ 144,100
Virginia Foothills Playground Replacement	402	\$,	\$ -	\$ -	\$	\$ 39,702	\$ 39,702	\$ 400,298	\$ 440,000
lden Valley Park Playground Replacement	402	\$,	\$ -	\$ -	\$	\$ 31,752	\$ 31,752	\$ 518,248	\$ 550,000
Fitness Courts Renown	402	\$,	\$ -	\$ -	\$	\$ -	\$ -	\$ 269,000	\$ 269,000
SLFRF Fitness Courts	402	\$ -	\$ -	\$ -	\$	\$ -	\$ -	\$ 307,000	\$ 307,000
Total In-progress		\$ 511,059	\$ 346,576	\$ 301,853	\$ 38,570	\$ 184,671	\$ 2,061,661	\$ 6,883,054	\$ 8,944,715



Future Capital Projects - identified

Galena School House Interior Restoration	RCT	\$ 405,000
Sun Valley Regional Park Bike Park	RCT	\$ 100,000
North Valleys Regional Dog Park	RCT	\$ 300,000
Regional Archery Facility NEPA	RCT	\$ 100,000
Ballardini Water Rights	WC-1	\$ 58,742
Carcione-Canepa Ranch Master Plan & Dev	CIP	\$ 2,000,000
Callahan Park Construct Phase II	CIP	\$ 1,200,000
Stone & O'Brien Property Plan & Development	CIP	\$ 500,000
Stone & O'Brien Property Trail Connection	CIP	\$ 250,000
Rancho San Rafael Master Plan Update	CIP	\$ 150,000
Sun Valley Regional Park Bike Park Improve	CIP	\$ 500,000
Red Hill Open Space Master Plan Ph1	CIP	\$ 500,000
Swan Lake Nature Study Area	CIP	\$ 2,000,000
Cold Springs Park Comm Center Playground	CIP	\$ 500,000
Golden Valley Master Plan & Phase Buildout	CIP	\$ 500,000
Palomino/East Spanish Springs Park	CIP	\$ 4,000,000
Gator Swamp -additional parking lot	CIP	\$ 650,000
Lazy 5 Regional Park Playground replacement	CIP	\$ 500,000
North Valley Regional Park Hard Surface Courts	CIP	\$ 650,000
Regional Archery Facility Master Plan Devel	CIP	\$ 3,740,000
Regional Shooting Facility Berm & Safety Impr	CIP	\$ 1,600,000
Regional Shooting Facility Expansion	CIP	\$ 500,000

Park Security Cameras	CIP-402	\$ 220,000
Rancho San Rafael-Arboretum Irrigation Impr	CIP-402	\$ 1,100,000
Rancho San Rafael Cactus/Succulent Garden	CIP-402	\$ 300,000
Rancho - Highland Ditch Improvements	CIP-402	\$ 300,000
RSR - NFF - Playground re <u>N</u> acement	CIP-402	\$ 350,000
RSR-NFF- Log Flume Ride Demo/Removal	CIP-402	\$ 200,000
Rancho San Rafael - Master Plan Imp	CIP-402	\$ 5,150,000
South Valleys Regional Park Master Plan Dev	CIP-402	\$ 3,000,000
Lazy 5 Regional Park Phase 3 Implementation	CIP-402	\$ 4,000,000
Virginia Foothills Park Drainage Repairs	CIP-402	\$ 300,000
Bartley Ranch Residence Well Improvements	CIP-402	\$ 100,000
Total CIP Projects - FY23-FY28		\$ 35,723,742



Completed Capital Projects

Truckee River Bike Path Land - clean up	WC-1	Complete	\$ 19,724	\$	15,774	\$ 13,363	\$ -	\$ -	\$ 34,590	\$	23,618	\$	-	\$ 107,068	\$ -	\$ 107,068
Ballardini Trailhead SNPLMA	WC-1	Complete	\$ 6,955	\$	439	\$ 1,275	\$ 310	\$ -	\$ -	\$	-	\$	-	\$ 8,979	\$ -	\$ 8,979
Rancho San Rafael Irrigation	WC-1	Complete	\$ -	\$1	1,247,257	\$ 100,099	\$ -	\$ -	\$ -	\$	-	\$	-	\$ 1,347,356	\$ -	\$ 1,347,356
Persigehl Land Acquisition	WC-1	Complete	\$ -	\$	8,600	\$ 3,059,258	\$ -	\$ -	\$ -	\$	-	\$	-	\$ 3,067,858	\$ -	\$ 3,067,858
Hunter Creek Trailhead/Bridge	WC-1	Complete	\$ -	\$	13,418	\$ 26,352	\$ 31,017	\$ 50,542	\$ -	\$	-	\$	-	\$ 121,329	\$ -	\$ 121,329
Crystal Peak Access Road	WC-1	Complete	\$ 7,170	\$	-	\$ 4,886	\$ 7,140	\$ 126,505	\$ -	\$	-	\$	-	\$ 145,700	\$ -	\$ 145,700
Bowers Mansion Parking Lot	WC-1	Complete	\$ 221,322	\$	450	\$ -	\$ -	\$ -	\$ -	\$	-	\$	-	\$ 221,772	\$ -	\$ 221,772
Bowers Pool Replaster	WC-1	Complete	\$ -	\$	-	\$ -	\$ -	\$ -	\$ -	\$ 4	194,392	\$	57,523	\$ 551,915	\$ 17,387	\$ 569,302
Galena Terrace Park Development	RCT	Complete	\$ 5,096	\$	5,538	\$ 22,475	\$ 215,793	\$ -	\$ -	\$	-	\$	-	\$ 248,901	\$ -	\$ 248,901
White's Creek Playground Improvement	RCT	Complete	\$ -	\$	5,121	\$ 210,182	\$ -	\$ -	\$ -	\$	-	\$	-	\$ 215,303	\$ -	\$ 215,303
Thomas Creek Playground	RCT	Complete	\$ -	\$	5,121	\$ 267,041	\$ -	\$ -	\$ -	\$	-	\$	-	\$ 272,162	\$ -	\$ 272,162
Callahan Park Playground	RCT	Complete	\$ -	\$	5,121	\$ 163,923	\$ -	\$ -	\$ -	\$	-	\$	-	\$ 169,044	\$ -	\$ 169,044
South Valley Playground Structure	RCT	Complete	\$ -	\$	-	\$ -	\$ 24,759	\$ -	\$ -	\$	-	\$	-	\$ 24,759	\$ -	\$ 24,759
Thomas Creek Trail re-route/bridge	WC-1	Complete	\$ -	\$	-	\$ -	\$ -	\$ 16,603	\$ 29,572	\$	-	\$	-	\$ 46,175	\$ -	\$ 46,175
North Valley Playground LWCF	LWCF	Complete	\$ 1,279	\$	120	\$ -	\$ -	\$ -	\$ -	\$	-	\$	-	\$ 1,399	\$ -	\$ 1,399
Eagle Canyon Park Restroom/Concession	RCT	Complete	\$ 371,200	\$	-	\$ -	\$ -	\$ -	\$ -	\$	-	\$	-	\$ 371,200	\$ -	\$ 371,200
Gator Swamp Playground	RCT	Complete	\$ 13,420	\$	115,972	\$ 201,043	\$ -	\$ -	\$ -	\$	-	<u>چ</u> ر	-	\$ 330,435	\$ -	\$ 330,435
Eagle Canyon Playground	RCT	Complete	\$ 15,520	\$	140,094	\$ 269,936	\$ -	\$ -	\$ -	\$	-	\$	-	\$ 425,550	\$ -	\$ 425,550
Eagle Canyon Parking Lot	RCT	Complete	\$ -	\$	-	\$ 44,941	\$ -	\$ -	\$ -	\$	-	\$	-	\$ 44,941	\$ -	\$ 44,941
Washoe City Playground Rehab	RCT	Complete	\$ 110,950	\$	-	\$ -	\$ -	\$ -	\$ -	\$	-	\$	-	\$ 110,950	\$ -	\$ 110,950
Lake Tahoe Bike Path Phase 4		Complete	\$ 223,603	\$	409,348	\$ 467,049	\$ -	\$ -	\$ -	\$	-	\$	-	\$ 1,100,000	\$ -	\$ 1,100,000
SQ-1 Lake Tahoe Bike Phase 5		Complete	\$ -	\$	-	\$ 1,579,053	\$ 571,475	\$ -	\$ -	\$	-	\$	-	\$ 2,150,528	\$ -	\$ 2,150,528
White's Creek Playground 5-12	RCT	Complete	\$ -	\$	-	\$ -	\$ -	\$ -	\$ -	\$	-	\$	49,063	\$ 49,063	\$ 938	\$ 50,000
Rock Park Restroom	SQ-1	Complete	\$ 491,431	\$	-	\$ -	\$ -	\$ -	\$ -	\$	-	\$	-	\$ 491,431	\$ -	\$ 491,431
Truckee River Corridor Plan	SQ-1	Complete	\$ 59,091	\$	35,846	\$ 1,299	\$ 678	\$ 28,646	\$ 349,440	\$	-	\$	-	\$ 474,999	\$ -	\$ 474,999
SQ1 Truckee River Resoration	SQ-1	Complete	\$ -	\$	-	\$ -	\$ -	\$ 97,640	\$ -	\$	-	\$	-	\$ 97,640	\$ -	\$ 97,640
SQ1 Riverbend	SQ-1	Complete	\$ -	\$	-	\$ -	\$ -	\$ 69,377	\$ 4,469	\$	-	\$	-	\$ 73,846	\$ -	\$ 73,846
SQ1 One Truckee River Restroom Project	SQ-1	Complete	\$ -	\$	-	\$ -	\$ -	\$ 286,937	\$ -	\$	-	\$	-	\$ 286,937	\$ -	\$ 286,937
Arboretum Greenhouse	Other	Complete	\$ 16,982	\$	196,148	\$ 71,330	\$ -	\$ -	\$ -	\$	-	\$	-	\$ 284,460	\$ -	\$ 284,460



Completed Capital Projects (cont.)

South Valley Playground	LWCF	Complete; 50/50 LWCF grant	\$	-	\$	-	\$ 4,000	\$	170,018	\$ -	\$	-	\$	-	\$	-	\$	174,018	\$ -	\$ 174,018
North Valleys Recreation Phase V	Other	Complete; \$1 million funding from City of F	\$	-	\$1	,150,084	\$ 1,322,110	\$	1,890	\$ -	\$	-	\$	-	\$	-	\$	2,474,084	\$ -	\$ 2,474,084
Sun Valley OHV-RTP	RTP	Complete; 80/20 grant	\$	-	\$	107,600	\$ 29,801	\$	-	\$ -	\$	-	\$	-	\$	-	\$	137,400	\$ -	\$ 137,400
Golden Eage Improvements - parking lot	WC-1	Complete; City of Sparks project	\$	-	\$	-	\$ -	\$	-	\$ -	\$	300,000	\$	-	\$	-	\$	300,000	\$ -	\$ 300,000
North Valley Regional Park RTP	RTP	Complete; grant funded	\$	18,375	\$	2,500	\$ 152,847	\$	-	\$ -	\$	-	\$	-	\$	-	\$	173,722	\$ -	\$ 173,722
Pennington Park Improvements	Penningt	Complete; grant funded	\$	67,876	\$	173,209	\$ 74,458	\$	-	\$ -	\$	-	\$	-	\$	-	\$	315,543	\$ -	\$ 315,543
Bowers Pool Pumps	Penningt	Complete; grant funded	\$	17,306	\$	382,984	\$ 4,126	\$	-	\$ -	\$	-	\$	-	\$	-	\$	404,416	\$ -	\$ 404,416
Bowers Pool Facility Improvement	Penningt	Complete; grant funded	\$	-	\$	-	\$ -	\$	11,759	\$ 86,488	\$	141,284	\$	-	\$	-	\$	239,530	\$ 208,185	\$ 447,715
NDOW Shooting & Archery Facility	NDOW	Complete; grant funded	\$	-	\$	-	\$ -	\$	-	\$ -	\$	255,536	\$	-	\$	-	\$	255,536	\$ 1	\$ 255,538
Thomas Creek to Ballardini Connector Trail	Other	Complete; grant funded	\$	-	\$	-	\$ -	\$	-	\$ -	\$	-	\$	40,000	\$	-	\$	40,000	\$ -	\$ 40,000
Pennington Bowers Pool Facility Improvements	Penningt	Complete; grant funded	\$	-	\$	-	\$ -	\$	-	\$ -	\$	-	\$.	539,647	\$	-	\$	539,647	\$ -	\$ 539,647
Total Completed Projects			\$ 1,	667,298	\$4	1,020,742	\$ 8,090,846	\$1,	,034,838	\$ 762,738	\$1	,114,890	\$1,	097,657	\$ 10	06,586	\$ 1	17,895,595	\$ 226,511	\$ 18,122,105

